

AGH UNIVERSITY OF SCIENCE AND TECHNOLOGY

Comparing Parallel Programming Environments for the Joint Inversion of Geoelectrical Data

Anna Pięta and Justyna Bała

Department of Geoinformatics and Applied Computer Science Faculty of Geology, Geophysics and Environmental Protection

Kraków 2009



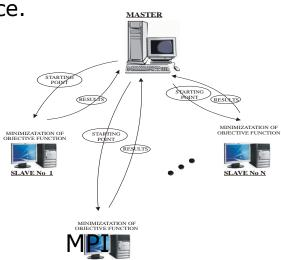
Main issues

1. Inversion of geoelectrical data

- Ambiguity of the inverse problem
 - Equivalence problem
- Joint inversion
 - Joint inversion means the simultaneous minimization of several objective functions.
 - In geophysics joint inversion usually means finding a model that explains several data sets at once.

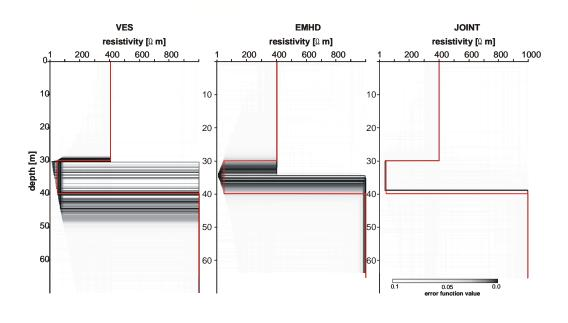
2. Parallel computing

- PC cluster
- SMP cluster

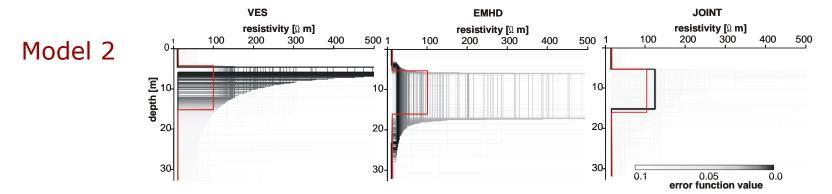




Joint inversion results

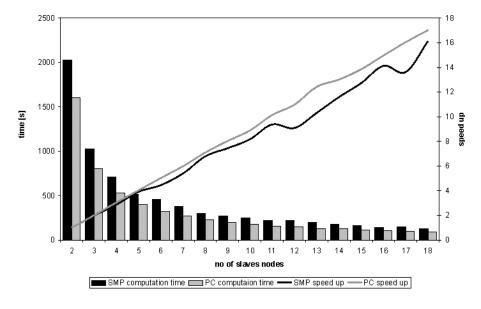


Model 1





Comparing Parallel Programming Environments



Relation between speed up and number of computers for PC and SMP clusters.



